



Automatic cross-line laser with additional slope function









- This unit produces 2 very visible laser lines which make it outstanding for the alignment of tiles, wall studding, windows, doors, etc.
- Automatic Level: automatic alignment by virtue of a magnetic pendulum system.
- Individually switchable laser lines
- Additional slope mode to align angled surfaces.
- Out-Of-Level: is indicated by optical signals when the unit is outside its self-levelling range.
- Transport Lock: a pendelum lock protects unit during transport.
- Simple, uniform operating techniques

TECHNICAL DATA

SELF-LEVELLING RANGE ± 5°

ACCURACY ± 0,5 mm / m

OPERATING RANGE

(depending on room illumination) 10 m

LASER WAVELENGTH 650 nm

LASER CLASS / LINE LASER OUTPUT

POWER 2 / < 1 mW

POWER SUPPLY

2 x 1.5V alkaline batteries (type AA, LR6)

OPERATING TIME

15 hours (alkaline batteries)

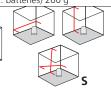
OPERATING TEMPERATURE 0°C ... +40°C

STORAGE TEMPERATURE -10°C ... +70°C

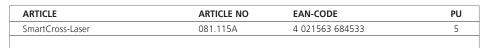
DIMENSIONS (W x H x D) 55 x 85 x 75 mm

WEIGHT (incl. batteries) 260 g















SmartCross-Laser + batteries

Packing dimension (W \times H \times D) 125 x 320 x 105